


COOLWOOD S.L. C/ Industria, 52 Bx 08500 Vic - SPAIN

T. 00 34 633 085 504 coolwood@coolwood.cat

coolwood.cat

Furniture with character. We inspire in the nature.





INDEX

COOlwood

Accessories Adam Bar Bath Bed Berlín Bistro Book Boston Cadaqués Chicago Chicago Bar Colorado Colorado Oval Colorado Round Dallas Dream	127 116 086 121 113 012 079 088 054 044 092 094 106 112 108 043	Edimburg Edimburg coffee Erika Erika Console Formentera Girona Heb Ibiza Laura Lisboa Lord Love Mallorca Marbella Margot Milano Moon	058 061 062 066 030 118 076 056 104 028 072 047 049 014 018 055	Ohio iron Ohio wood Oregon Palma París París Bar Pinça inox Pinça oxid Pinça wood Pirineus Rea Rea wood Roger Roma Roubaix San Remo Shelf	042 040 050 117 102 103 071 070 068 006 124 125 122 100 098 087 121	Sun Texas Vic Wall Wine	096 034 126 078 090
Dress up	120	Nebraska	074	Sleep	114		
Dublín	022	Nevada	048	Snack	080		

In the tables and furniture manufactured by COOLWOOD, we use recycled woods from the Old constructions like scaffold boards and beams from the dump of old buildings. Due to the old age of these woods, we can ensure that the drying process is guaranteed over time, avoiding the movements of the new woods.

We have devoted our energy, experience and passion to the creation of these pieces of turniture to bring you their unique personally. These 100% recycled materials have their own print and character, which they have acquired throughout time and due to their usage during decades in builunder works, structures, bridges and other constructions. Now we reutilize them and give them a new life.

The humble and everyday design, simple and practical but at the same time cleansed and universal.



scaffold boards (indoor)

douglas 60 mm

old oak (indoor)

42 mm




01 Natural Nordik ▶ 02 Natural Antik • 03 White Wash 04 Honey 05 Grey 06 Black





002 coolwood coolwood 003






pirineus





pirineus





pirineus





berlín





marbella







marbella





margot





margot



geo



marble



nero marquina



iron corten







dublín





dublín







dublín











lisboa

lisboa





formentera





formentera





texas






texas







ohio wood





ohio iron



dallas



cadaqués





dream

love





nevada



mallorca







oregon



oregon







boston



milano




ibiza



ibiza



edimburg





edimburg





edimburg coffee








erika





erika







erika console






pinça wood





pinça oxid



pinça inox



lord







geo



marble



nero marquina



iron corten



nebraska









heb





wall

bistro



snack






snack





snack





bar



san remo



book









wine








chicago







chicago bar






moon











roubaix













roma





parís



parís bar



laura





colorado





colorado round





colorado round







colorado oval



bed



sleep





adam




palma





girona











dress up

shelf






bath

roger





rea




rea wood






vic









accessories


















metal colors











black RAL 9005

red **RAL 3020**

silver RAL 9006

metal grey



metal black

oxid



gold



copper



industrial **RAL 7021**

HOW TO CARE FOR YOUR SOLID WOODEN FURNITURE

Solid wood, like any natural and porous product, continues to absorb moisture throughout its life. Coolwood designs its furniture so that it adapts better to hydrometric changes.

Even so, variations in texture and color are common features in solid wood furniture.

We believe that these variations and imperfections contribute to the charm of our products.

The light affects the wood during the first six or eight

When the furniture is absorbing for the first time the light that surrounds it, do not place any object on the surfaces to avoid permanent marks or circles.

At first, new furniture will need some time to absorb the light befare adjusting to the tone of your other furniture.

Only use water in small quantities and only apply it with a damp cloth. After the damp cloth, always dry cloth.

It is recommended that your furniture be in a humidity environment between 40% and 60%.

The ideal temperature of the stay would be 21° C during the day and not below 14° during the night.

Do not place your furniture near the radiator or air

Colors may vary from the ones pictured in this catalog

EN CHARACTERISTICS

High performance single component water phase polyurethane floor varnish. Suitable for varnishing new or old wood of all types. For difficult or rare woods (such as exotic woods), contact our technical department.

PREPARING THE SURFACE

Sand the wood until bare in accordance with good practices, with at least 3 passages. Finish with sanding using 100 or 120 grain.

DIRECTIONS FOR USE

In compliance with enforceable professional standards, only apply the varnish:

- at a ground temperature between 8°C and 25°C.
- on a clean, dry (moisture < 10%), non-greasy (without fatty substances such as exudation, wax, silicon, etc.) surface that is free from any washing liquid or powder, dirt, dust from sanding or other acidic residues.
- · in a draught-free atmosphere.
- PUR-T® 1 is ready to use, do not dilute. Stir thoroughly before and during application.
- Apply according to the procedure 1 undercoat + 2 coats of varnish (or 3 if there is no undercoat) preferably using a 13-mm roller. Gently smooth the first coat applied on rough wood using a sanding grid (grain: 150), or use a black pad fitted to a buffer. According to choice, you can perform a gentle smoothing between coats.

Immediately after use, dean all the tools with water.

Make sure you always observe the directions on the product datasheets, codes of practice, professional standards

and national regulations in force on the date the work is performed.

To preserve the contents of an already opened tin, decant the remaining product into a smaller container and close it carefully. Gean your tools in water. Help environmental conservation by not disposing of waste via the drainage system and make sure the empty container is taken to the waste disposal centre.

